Scotsman

BH1100, BH1300, BH1600 - Storage Bins

Large Modular Storage Bins



Features and Benefits

- Spring loaded door hinge keeps door open when accessing ice.
- Seamless poly liner inside the bin for better sanitation. Resists scratches and scuffs
- All models available with all stainless steel construction or stainless steel with galvanized back and bottom.
- Features a roto-molded pouch door that is dent and scratch resistant and doesn't
- The pouch style door can be installed without tools in less than five minutes. It is shipped inside the bin to provide a narrower bin for delivery through doorways.
- Adjustable bin top filler panels included for use with most Scotsman ice machines.



Storage Capacity

| BH1100BB/S | BH1300BB/SS | BH1600BB/SS |
|-------------|-------------|-------------|
| Application | Application | Application |
| Capacity | Capacity | Capacity |
| 1100/499 | 1400/635 | 1755/796 |
| lb/kg | lb/kg | lb/kg |

Application capacity is based on 90% of total volume in cubic feet x 34 lb/ft $^{\circ}$



The first ice that drops in the bin is the first ice that comes out and is used, ensuring fresh tasting all the time.



Dimensions (W x D x H)*

| BH1100BB/SS | BH1300BB/SS | BH1600BB/SS |
|---------------------------|---------------------------|---------------------------|
| 48" x 34" x 50" | 60" x 34" x 50" | 60" x 34" x 62" |
| (121.9 x 86.4 x 127.0 cm) | (152.4 x 86.4 x 127.0 cm) | (152.4 x 86.4 x 157.5 cm) |

BB - All stainless steel except galvanized back and bottom.

SS - All stainless steel with polyethylene liner.

* Add 6" Height for bin legs.





Polyurethane Insulation

Foam insulation is forced between the wall and liner under heat and pressure to form a perfect wall to wall bond, preserving ice supply for long periods.



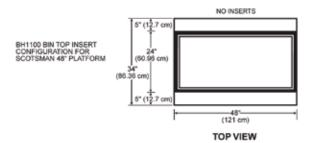
- 5 years parts and labor on all components.
- Warranty valid in North, South & Central America for commercial installations.
- Contact factory for warranty in other regions.
- Residential Applications: 1 year parts and labor



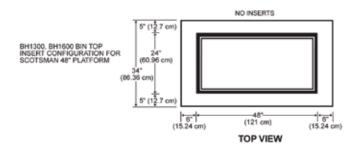
- 101 Corporate Woods Parkway, Vernon Hills, IL 60061 •
- 1-800-SCOTSMAN Fax: 847-913-9844 www.scotsman-ice.com customer.relations@scotsman-ice.com •

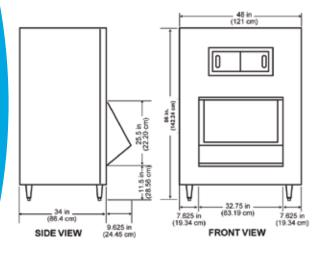
Installation Note: Allow 6" space at back for utility connections.

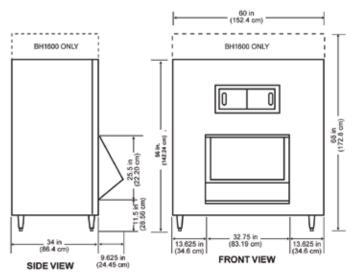
1100 UPRIGHT



1300/1600 UPRIGHT







Drain: 1" FPT drain fitting

Shipping Information

| Model # | Carton (W x D x H) | Weight (lb/kg) |
|------------|--------------------|----------------|
| BH1100BB-A | 54" x 39" x 56" | 280/127 |
| BH1100SS-A | 54" x 39" x 56" | 280/127 |
| BH1300BB-A | 65" x 41" x 56" | 310/141 |
| BH1300SS-A | 65" x 41" x 56" | 310/141 |
| BH1600BB-A | 65" x 41" x 67" | 370/168 |
| BH1600SS-A | 65" x 41" x 67" | 370/168 |
| | | |

Field Installed Stainless Steel Bin Tops

| Model Number | BH1100BB/SS | BH1300BB/SS | BH1600BB/SS |
|-----------------------------|-------------|-------------|-------------|
| EH222 | KBT50 | KBT52 | KBT52 |
| (2) 22" units side-by-side | KBT51 | KBT53 | KBT53 |
| (2) 30" Cubers side-by-side | - | KBT54 | KBT54 |